5G Update & MM-Wave RF/Signaling Test Challenges

GCF 5G MENA Workshop, Dubai

Vikas Chauhan Business Development Manager, Anritsu EMEA

November 2018



CONFIDENTIAL



- 1. 5G Update
- 2. 5G device test challenges
- 3. Test Solutions Overview

1. 5G Update

- 2. 5G device test challenges
- 3. Test Solutions Overview

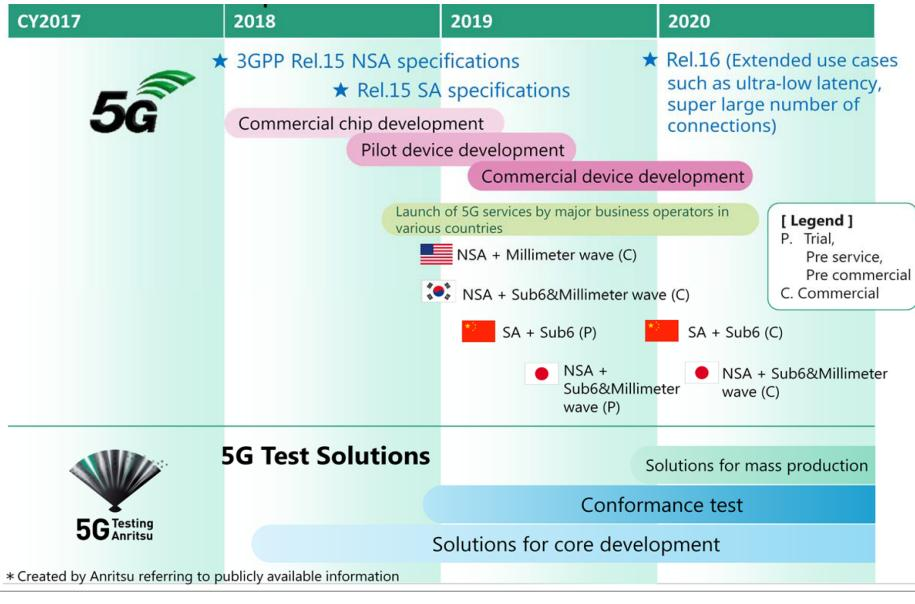
Industry is Accelerating 5G Deployment



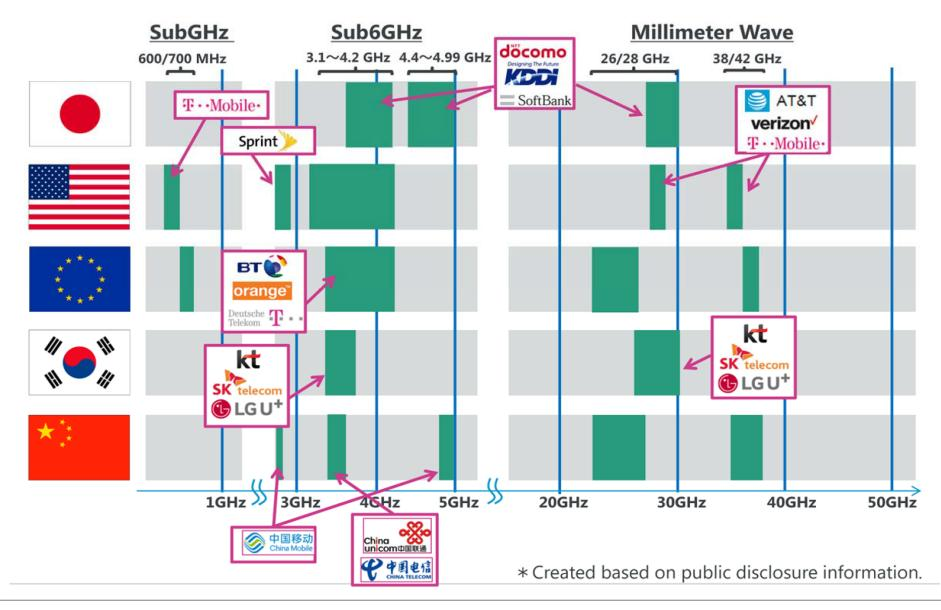
Anritsu is committed to contribute to successful commercial launch and deployment of 5G service in the leading markets.

4

Roadmap of 5G



5G Spectrum allocation globally



Ancitsu envision : ensure

Shared under NDA

1. 5G Update


2. 5G device test challenges

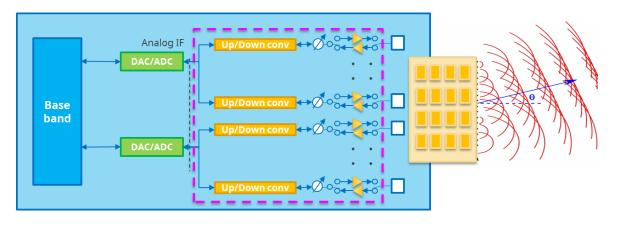
3. Test Solutions Overview

Changes in Smartphone/UE device

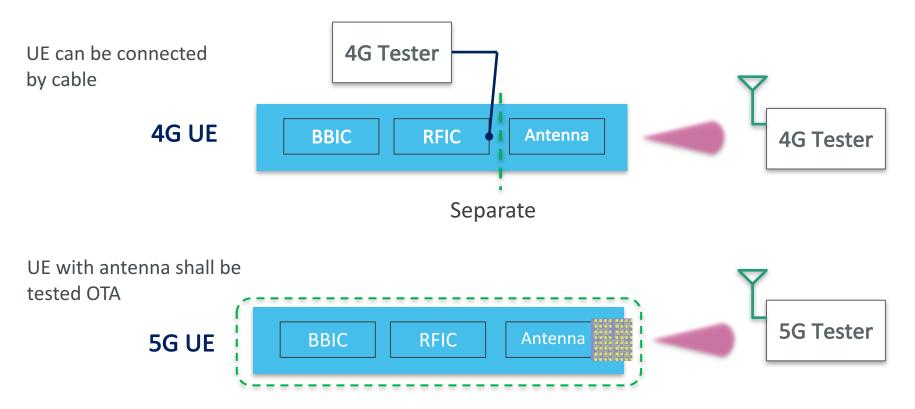
- mmWave and Sub-6GHz
- Broadband modulation
- 5G NR (New Radio)
- Massive MIMO
- Multiple Frequency bands
- Multiple RATs
- Multiple TRX Chains
- Massive Beamforming
- > No RF Test Port







mmWave test challenges



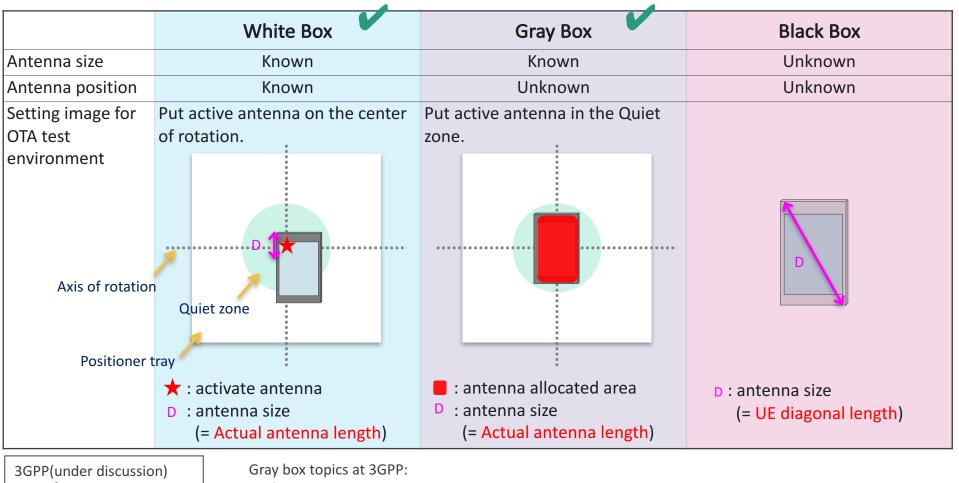
- Today, transceiver and antenna are separately evaluated.
- In 5G, due to the introduction of high frequency and Massive MIMO, transceiver and antenna will be tightly integrated and make it difficult to evaluate separately.
- Industry is expecting to perform evaluations over the air

Key Challenges for 5G device testing

Industry requires OTA-based new methodology to replace conventional test and measurement approaches.

- Modulation
 - > Expand to 400MHz BW per carrier compared with 20MHz for LTE
 - > Achieve toward 8 Component Carriers in mmWave, 2 Component carriers in Sub 6GHz
 - Both Downlink and Uplink adopt based on OFDM modulation
 - Expand radio of transmission bandwidth and channel width larger than 90%
 - > Adopt single carrier (DFT-s-OFDM) focus on coverage for UL
- Data throughput
 - Initial target is 5Gbps by average, 10Gbps by peak rate
 - Achieve beamforming by using massive MIMO
 - > End-to-End test by high data throughput and low latency
- Connection with DUT
 - OTA environment is required for mmWave testing
 - Evaluation for beamforming/searching/tracking function test
 - Signalling test over the air by mobility/beam switching
- RF performance test over the Air
 - Frequency accuracy, Max/Min Power, EVM, Spurious Emission RRM, Demodulation, Blocking
 - Channel model: Geometry-based stochastic channel mode, three-dimensional channel model, large antenna array, large bandwidth
- Antenna characterization and calibration
 - > TRP, EIRP, EIS, Directivity, beam width
 - Phase/gain calibration for array antenna element

OTA Testing Methods: White box / Gray box / Black box



- D \leq 5 cm
- UE size \leq 15 cm

At the 3GPP RAN 4 meeting in January,

If the vendor declares that the antenna array size is 5 cm or less,

It was agreed that the antenna size D can be measured as FFM with less than 5 cm.

- 1. 5G Update
- 2. 5G device test challenges
- 3. Test Solutions Overview

Key Test Stages and Typical Test Solutions

TRx device R	F/L1 Integration	on Industry Tests	Production
Design phase with prototypes	Implementation to engineering samples	Pre-commercial samples	Commercial Models
General Purpose Test Instrument	Special Purpose Test Equipment	Industry Approved Test System	Manufacturing Test Equipment
Vector Network Analyzer Signal Analyzer Signal Generator Power Meters Spectrum Analyzer OTA Chamber	Network Simulators RF faders Signal emulators OTA Chamber Application Servers	Conformance Tests Carrier Acceptance Regulatory Tests Safety Tests	Call Boxes RF Parametric RF Calibration Application Tests

5G Test Solutions Portfolio

Components Transmitter		ertification cceptance	Production
<section-header><image/><section-header><section-header><section-header><section-header><section-header><section-header><section-header></section-header></section-header></section-header></section-header></section-header></section-header></section-header></section-header>	<section-header><section-header><section-header><section-header><section-header><section-header><section-header><section-header><section-header></section-header></section-header></section-header></section-header></section-header></section-header></section-header></section-header></section-header>	<image/> <image/> <image/> <text></text>	<section-header><section-header><section-header></section-header></section-header></section-header>

Annitsu envision : ensure

