5G NR network deployment is now – let's test!

Jibran Siddiqui Technology and Application Engineer Mobile Network Testing **Shakil Ahmed** Regional Director Mobile Network Testing





Contents

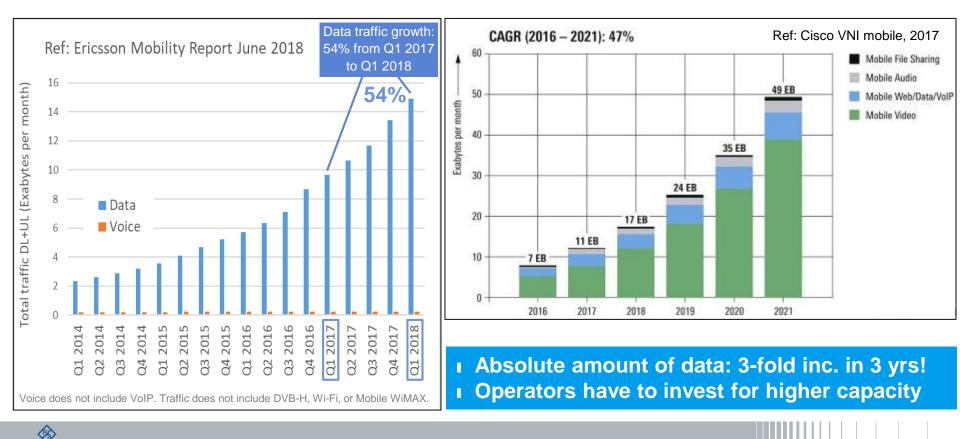


Market drivers and key challenges of 5G NR networks 5G NR technology 5G NR field measurements Main take-aways and conclusion



Mobile Data Traffic Growth: it is happening!

Mobile Network Testing



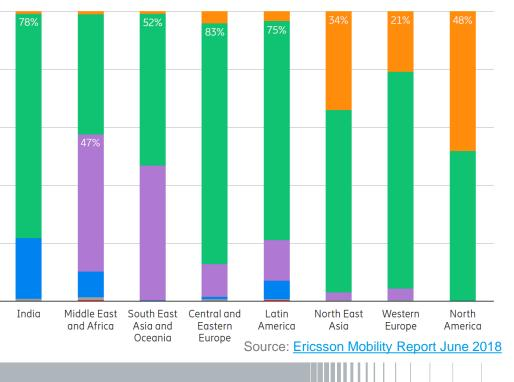
October 2018 5G NR network deployment is now - let's test!

4G today and 5G technology forecast

I GSA Reports (August '18):

- 681 commercially launched LTE or LTE-Advanced networks in 208 countries.
 39 cat. 18 devices (4 networks supporting cat. 18 speeds)
- 67 telecom operators in 39 countries have announced intentions of making 5G available to their customers between 2018 and 2022

Mobile subscriptions by region and technology 2023 (percent)



Source: GSA Evolution from LTE to 5G report, August 2018 https://gsacom.com/paper/5g-evolution-Ite-global-market-status/

Mobile Network Testing

October 2018 5G NR network deployment is now - let's test!




Frequency trends for 5G

Europe

700 MHz 3.4 - 3.8 GHz 24.25 - 27.5 GHz

China

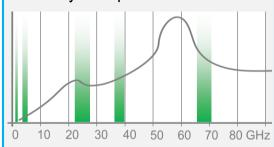
3.3 - 3.6 GHz 4.8 - 5.0 GHz 24.75 - 27.5GHz (study) 37 - 43.5 GHz (study)



Key challenges related to 5G NR RAN

New spectrum

■ Even 3.5 GHz is different from today's frequencies



- What about coverage?
- Spectrum clearance?

Mobile Network Testing

Beamforming for Synch. and Broadcast Signals

• How does beamforming work? (((0)))

Flexibility of air interface and gNB configuration

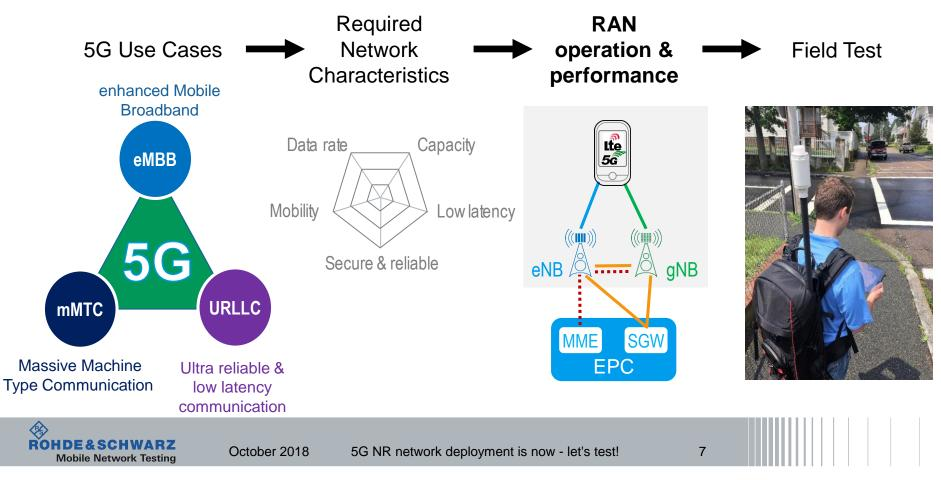
- Bandwidth:
 - 5, 10, 15, 20, 25, 30, 40, 50, 60, 80, 100 MHz (FR1) 50, 100, 200, 400 MHz (FR2)
- Subcarrier Spacing: 15, 30, 60 kHz (FR1) 60, 120, (240) kHz (FR2)

6

- Mapping onto antenna ports: single beam / multi beam sweeping
- New technology elements drive the need for (and complexity of) 5G NR network measurements

October 2018 5G NR network deployment is now - let's test!

5G Use Cases drive the need to test



Contents



October 2018

Market drivers and key challenges of 5G NR networks 5G NR technology 5G NR field measurements Main take-aways and conclusion

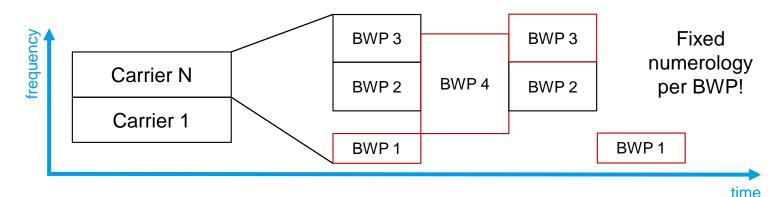
"Demystifying the 5G NR physical layer"



5G NR network deployment is now - let's test!

Bandwidth Parts (BWP)

BWP: Contiguous subset of physical resource blocks on a given carrier for a given numerology



• A UE can be configured with up to four carrier bandwidth parts in downlink/uplink with a

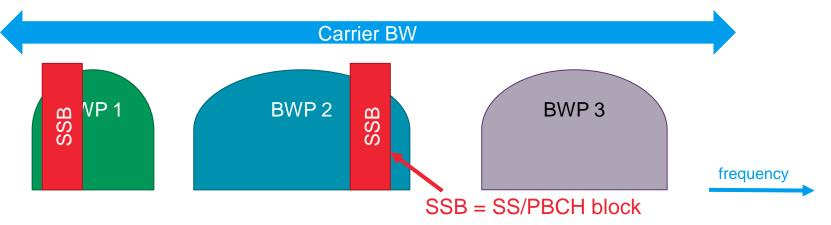
- single downlink/uplink carrier bandwidth part being active at a given time.
- UE is not expected to receive outside an active DL BWP
- UE shall not transmit outside an active UL BWP
- Active BWP can be switched by DCI

Mobile Network Testing

DCI: DL Control Information

How can a UE identify a 5G carrier?

First action of UE looking for 5G cell: search for Synchronization Signals



- One SSB is always transmitted → the only Always-On signal in 5G NR!
- The 5G NR UE uses the SSB for
 - Synchronization

Mobile Network Testing

- System information (MIB/SIB)
- Cell and Beam quality measurements

SSB (or SS/PBCH Block)

- Time domain:
 - SS/PBCH block consists of 4 OFDM symbols, where PSS, SSS and PBCH with associated DM-RS occupy different symbols
- Frequency domain: SS/PBCH block consists of 240 contiguous subcarriers

PSS: Primary Synchronization Signal

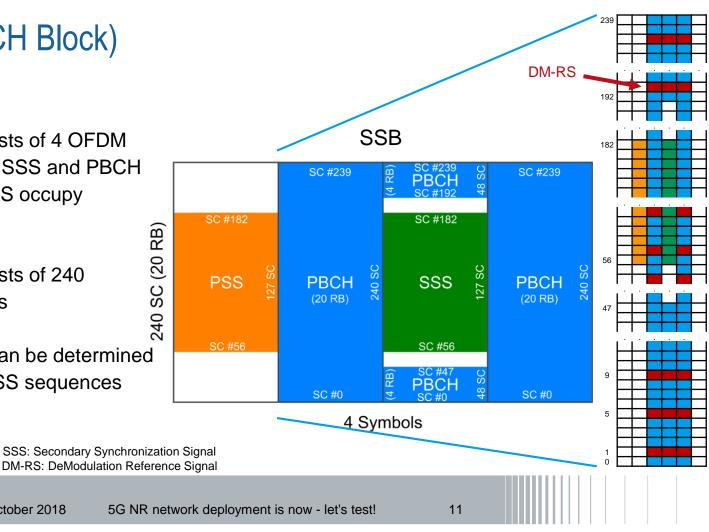
SCHWARZ

Mobile Network Testing

PBCH: Physical Broadcast Channel


Like in LTE, the PCI can be determined from the used PSS/SSS sequences

October 2018



SS/PBCH Blocks

Occurrence in the frame: Case A, B and C

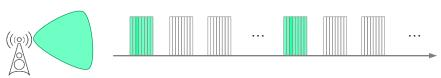


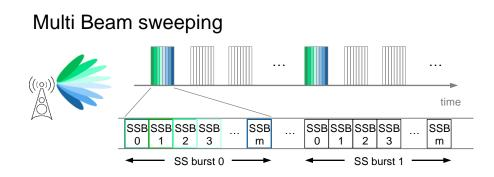
SSB – in single beam or multi beam configuration

- SSB index is used to separate SSB transmission on different beams (encoded in the MIB)
- Mapping of antenna ports and physical beams to the SSB index can differ between infrastructure suppliers
- SS Bursts can also be repeated (periodicity is given in MIB)

Mobile Network Testing

Single Beam





5G NR network measurements need to cope with high flexibility and configurability

October 2018 5G NR network deployment is now - let's test!

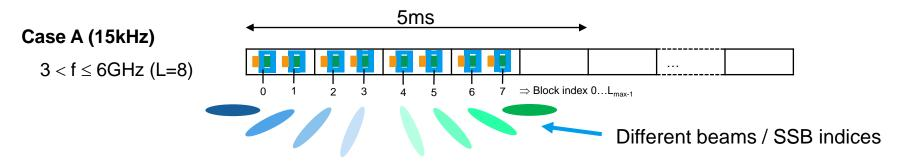
SSB and different beams - "beamforming"

I Demodulation of the PBCH \rightarrow determines the SSB index and

- \rightarrow distinguishes between the periodically broadcasted SSBs
- Each SSB uses different DM-RS embedded in the PBCH

Mobile Network Testing

Example: Case A with subcarrier spacing of 15 kHz and 8 SSB indices



> Beamforming of synchronization signals and broadcast information via 5G NR SSBs

October 2018 5G NR network deployment is now - let's test!

Contents



Market drivers and key challenges of 5G NR networks 5G NR technology **5G NR field measurements** Main take-aways and conclusion



October 2018 5G NR network deployment is now - let's test!

Field Deployments

Preparation: NSA (Non-Standalone) mode network measurements

How easy is the multi-technology scanner configuration (5G NR and LTE)?



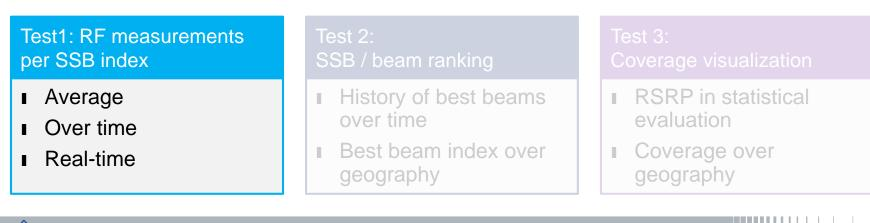
Test 1: RF measurements per SSB index	Test 2: SSB / beam ranking	Test 3: Coverage visualization
 Average Over time Real-time 	 History of best beams over time Best beam index over geography 	 RSRP in statistical evaluation Coverage over geography

ROHDE & SCHWARZ Mobile Network Testing

Test 1 – scanner configuration

October 2018

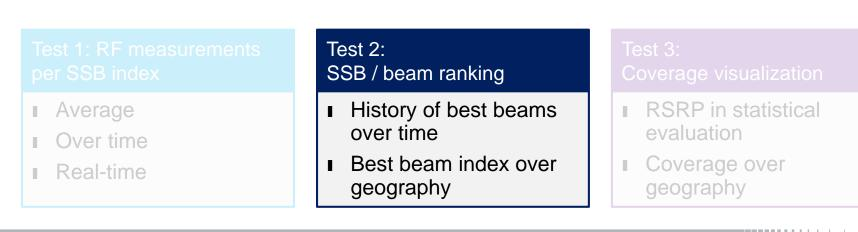
Multi-technology scanner configuration (5G NR and LTE)





Test 2– RF measurements

5G NR RF data collection, analysis and visualization performed in prepared and self-configurable views





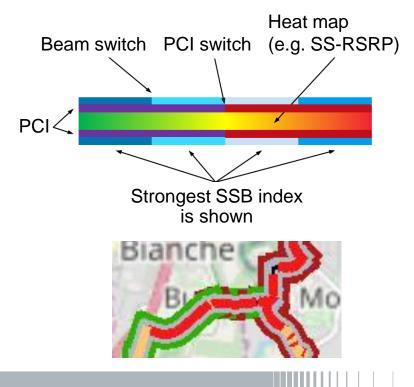
Test 2: Can we map the SSB indices on beams? How does beamforming work?

First approach:

Assumption: Each SSB index can be mapped to a certain beam

How to analyze that?

Use map feature and display the strongest SSB index on a map





Main take-away – SSB / beam ranking

SSB / beam index visualized over time (history) and on the map

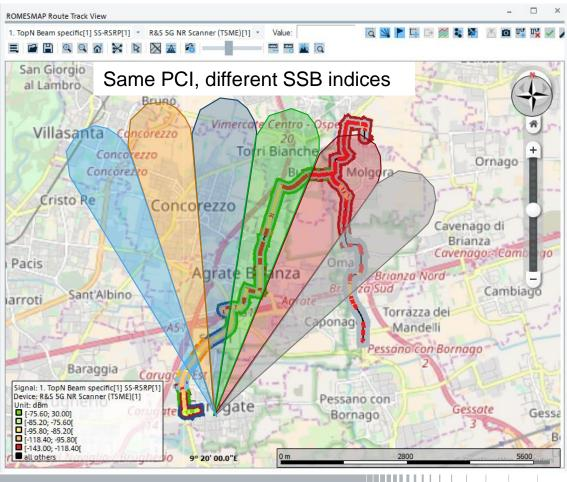
October 2018

Test 3: Coverage visualization

- RSRP in statistical evaluation
- Coverage over geography

E&SCHWARZ

Mobile Network Testing



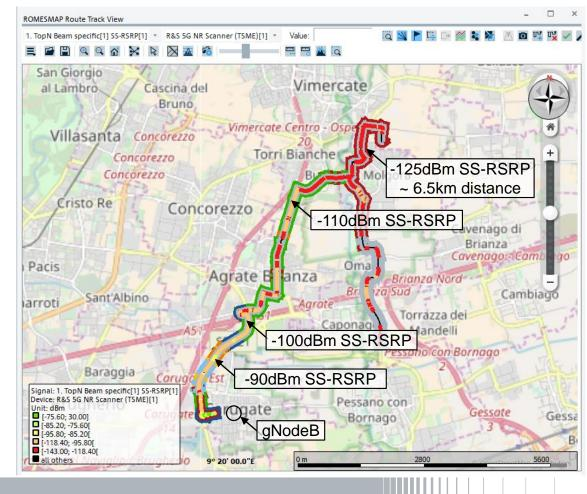
5G NR network deployment is now - let's test!

Main take-away – Coverage

- Expected UE sensitivity:
 ~ -120 dBm (SS-RSRP)
- Surprisingly good SSB
 coverage in suburban area
- Analog SSB beamforming allows for long radio range

SCHWARZ

Mobile Network Testing



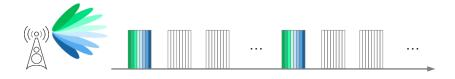
gNB configuration options: Single Beam Example

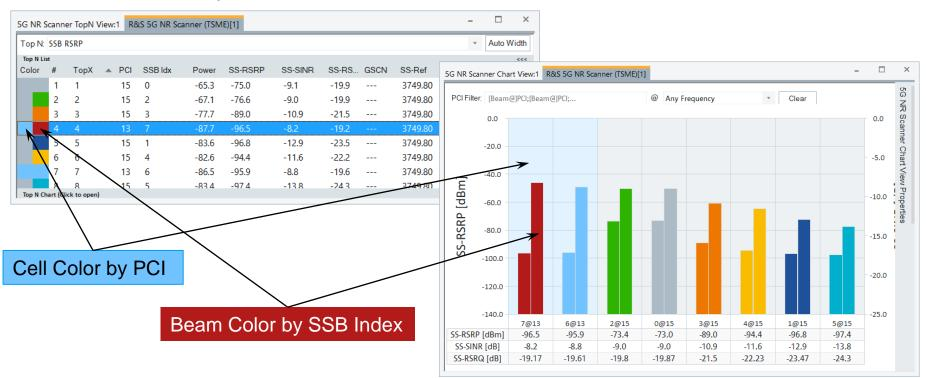


op N: SSB	RSRP									Ψ.	Auto Wio	ith								
pNList									SS-Ref	5G NR Scanner Chart View:1 R&S 5G NR Scanner (TSME)[1] -										
1	1	20	0	-63.1	-66.1	-0.1	-13.3		3500	PCI Filter	. [Beam@]PCI;[Beam@]PCI;		@ 3.5000	00 GHz	¥	Clear		-0.1
											-64.5									0.0
											-65.0									
											-65.5									0.1
										Ē	-66.0	-								-0.1
Top N Chart (Click to open)					[dBm]	-66.5														
										SS-RSRP	-67.0									0.2
										SS-R	-67.5									-0.2
One DOL and OOD in day, data stad				-1		-68.0														
One PCI and SSB index detected					-68.5									0.3						
											-69.0		1		,	,	,	,		-0.3
										SS-RSRP	[dBm]	0@20 -66.1	/	/	/	/	/	/	/	
										SS-SIN	R [dB] Q [dB]	-0.1 -13.3								



gNB configuration options: Multi Beam Example





ROHDE&SCHWARZ Mobile Network Testing October 2018

 $\langle \rangle$

5G NR network deployment is now - let's test!

Contents



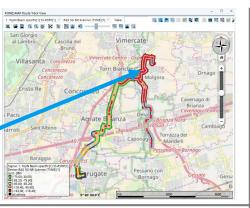
Market drivers and key challenges of 5G NR networks 5G NR technology 5G NR field measurements Main take-aways and conclusion



Main take-aways from first drive tests in 5G NR networks

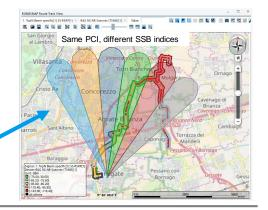
Surprisingly good coverage @ 3.75 GHz due to beamforming

-125 dBm (SS-RSRP) Distance: ~ 6.5 km !! In suburban environment



SSB Beamforming can be verified in field measurements

Mapping beams on SSBs is possible



5G NR SSB / beam configurations are very flexible and can be verified by field measurements





Number of received SSBs / beams depends on LOS / NLOS scenario







Conclusion

5G NR commercial mass rollout expected in 2019/2020 – pre-commercial trials now!

New technology elements drive the need for (and complexity of) 5G NR network measurements

5G NR network measurements need to cope with high flexibility and configurability

Commercial 5G NR network measurement solution available by Rohde & Schwarz

Pre-commercial trial measurements reveal surprisingly good SSB coverage due to analog SSB beamforming

Rohde & Schwarz MNT is committed to support the industry with network test solutions from early trial phase to network optimization and benchmarking



"If you want to go fast, go alone." If you want to go far, go together!"

African proverb

http://www.rohde-schwarz.com/MNT-5G http://blog.mobile-network-testing.com/

